




# **LEGENDEX ROGUE M.O.L.L.E**

PRODUCT CODE: MR-SETJNY-W-1

Suzuki Jimny Side Window Kit (non Airbag)



#### **CHECK YOUR PACK LIST**

Once you have unpacked the system from the box make sure you have all parts that are listed on the packing list below.

#### **COMPONENTS** TO SUIT DRIVERS

1 x MR-SETJNY-W-1-D	JIMNY WINDOW MOLLE DRIVERS SIDE
1 x MR-JNY-W-KIT	MOLLE WINDOW PANEL DRIVERS SIDE
5 x CON-MOLLE-SCREW-SSBMS620	S304 BUTTON SOCKET SCREW 6 X 20
2 x CON-MOLLE-SCREW-SSBMS612	S304 BUTTON SOCKET SCREW M6 X 12
10 x WMS3046	M6 X 12.5 X 1.2 SS304 WASHER

#### **COMPONENTS** TO SUIT PASSENGERS

1 x MR-SETJNY-W-1-P	JIMNY WINDOW MOLLE DRIVERS SIDE		
1 x MR-JNY-W-KIT	MOLLE WINDOW PANEL DRIVERS SIDE		
5 x CON-MOLLE-SCREW-SSBMS620	S304 BUTTON SOCKET SCREW 6 X 20		
2 x CON-MOLLE-SCREW-SSBMS612	S304 BUTTON SOCKET SCREW M6 X 12		
10 x WMS3046	M6 X 12.5 X 1.2 SS304 WASHER		





# **TOOLS REQUIRED**

4mm Allen Key Screw Driver Flat Head Screw Driver

## **IMPORTANT**

- Wear protective clothing including eye wear.
- Clean Hands work best.
- Disconnect the Battery to ensure you don't earth out. Or Use an Autoelectrician.

#### **INSTALLING YOUR NEW ROGUE M.O.L.L.E**

#### STEP 1

Start with double-checking all the correct components and gathering the tools required.

#### STEP 2

Loosely assemble MOLLE handle to MOLLE Panel




#### STEP 3

Remove the Rear Grab Handle



## STEP 4

Re-Fit Grab handle to the Jimny through the MOLLE Panel top bracket



#### **INSTALLING YOUR NEW ROGUE M.O.L.L.E**

#### STEP 6

Screw the handle back into place with Jimny window attached - you will need to attach any existing external add ons to this also.



#### STEP 6

Remove the three central plastic caps below the rear window



## STEP 7

Mount the bottom of the MOLLE panel to the 6mm factory holes and drill into place.




# **INSTALLING YOUR NEW ROGUE M.O.L.L.E**









NOTES		



## THANKS FOR CHOOSING A LEGENDEX PRODUCT

Make sure to join "The Legendex Nation" Facebook group to show off your rig, share your knowledge and support other legends who share the same passion for getting off-road and exploring Australia.



PRODUCT CODE: MR-SETJNY-W-I

Be sure to follow us on Instagram @legendex and use the #legendexnation hashtag on your post to be featured!